# US-China Agricultural Trade: Challenges and Opportunities

#### **Wendong Zhang**

Assistant Professor, Dyson School of Applied Economics and Management, Cornell University;

wendongz@cornell.edu

(607) 254-3231

https://wendongzhang.weebly.com/

ASFMRA Webinar, June 14, 2023





# A Quick Introduction: Dr. Wendong Zhang

- Grew up in a rural county in Shandong Province, China
- Attended college in Shanghai and Hong Kong
- Ph.D. in Ag Econ from Ohio State in 2015
- Worked at Iowa State for 7 years, leading the Iowa Land Value Survey 15-22
- Moved to Cornell University Dyson School of Applied Economics & Management in July 2022 (50% research 50% extension appointment)
- Research and extension interests:

Led land value/ownership surveys <a href="https://www.card.iastate.edu/farmland">https://www.card.iastate.edu/farmland</a>

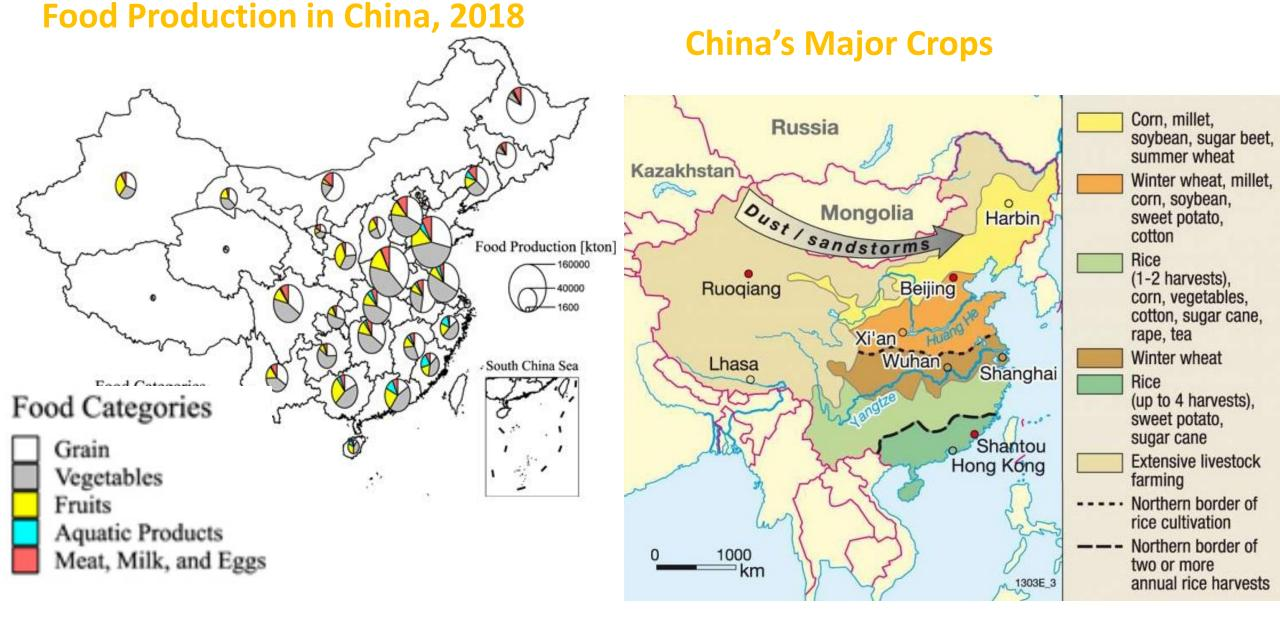
Co-founded ISU China Ag Center <a href="https://www.card.iastate.edu/china">https://www.card.iastate.edu/china</a>

Cornell Atkinson Center for Sustainability: <a href="https://atkinson.cornell.edu/">https://atkinson.cornell.edu/</a>

**Cornell Institute for China Economic Research (CICER)** 

http://china.dyson.cornell.edu/

Global Public Voices Fellow, Einaudi Center for International Studies



https://iopscience.iop.org/article/10.1088/2515-7620/abd622

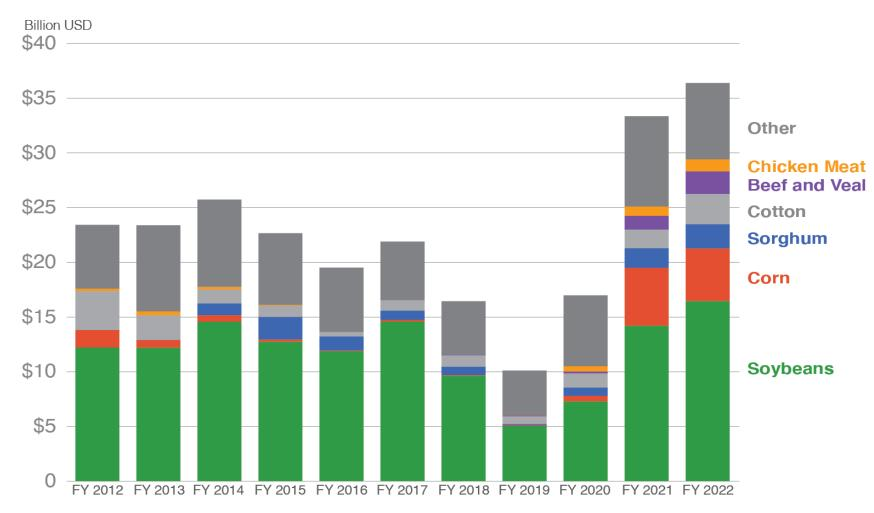
## **Four Stories**

- Chinese soybean imports
- Chilean cherries
- European pork exports
- Chinese dairy demand

# Chinese soybean imports

# Chinese imports from US were concentrated on feed grains, especially soybeans

**U.S. Agricultural Exports to China** 





Featured Article

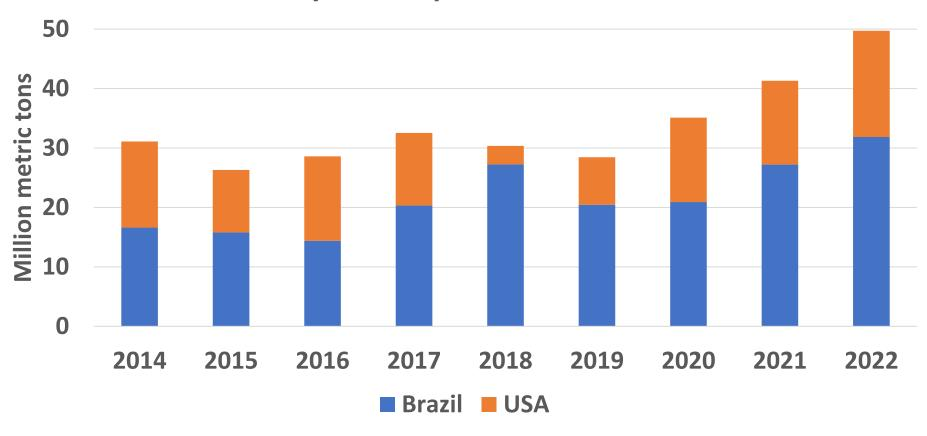
The Case for Healthy U.S.-China Agricultural Trade Relations Despite Deglobalization Pressures<sup>†</sup>

Wendong Zhang 🔀

Source: Trade Data Monitor, LLC <a href="https://www.fas.usda.gov/data/record-us-fy-2022-agricultural-exports-china">https://www.fas.usda.gov/data/record-us-fy-2022-agricultural-exports-china</a>

# Brazil captures a lion's share of Chinese soybean imports, however, cannot go without US supply

**Chinese Soybean Imports from US and Brazil** 













SOURCE / ECONOMY

# China to expand pilot area for GM soybeans, corn, will strengthen supervision

By Shen Weiduo

Published: Feb 21, 2023 10:03 PM

China granted approval for its first domestically developed GM crop strains in 10 years - two corn and one soybean - at the end of 2019, news portal Caixin.com reported.

## China is bulldozing parks and "green belt" around Chengdu to create more farmland

Apparent push for food security reverses grand greenery plan, wastes billions of taxpayers' money

By Gu Ting for RFA Mandarin

2023.04.28

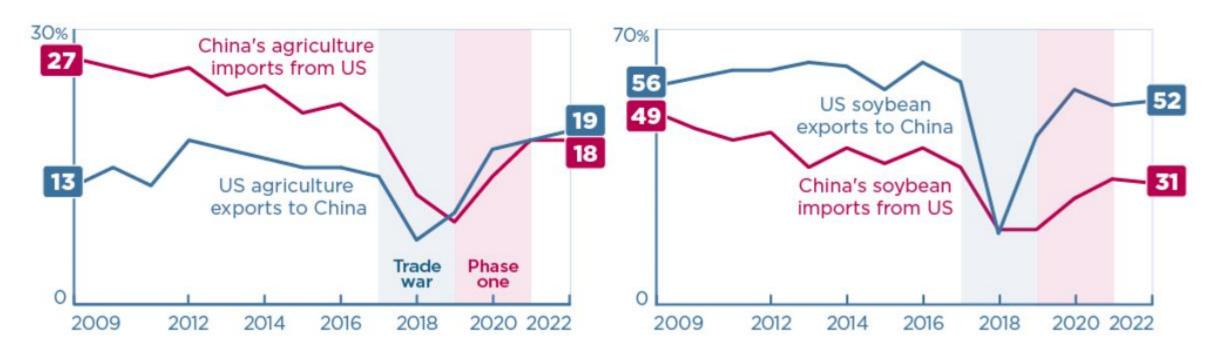




# China is becoming less dependent on American farmers, but US export dependence on China remains high

 a. Agricultural trade between US and China as a share of each country's total

 b. Soybean trade between US and China as a share of each country's total



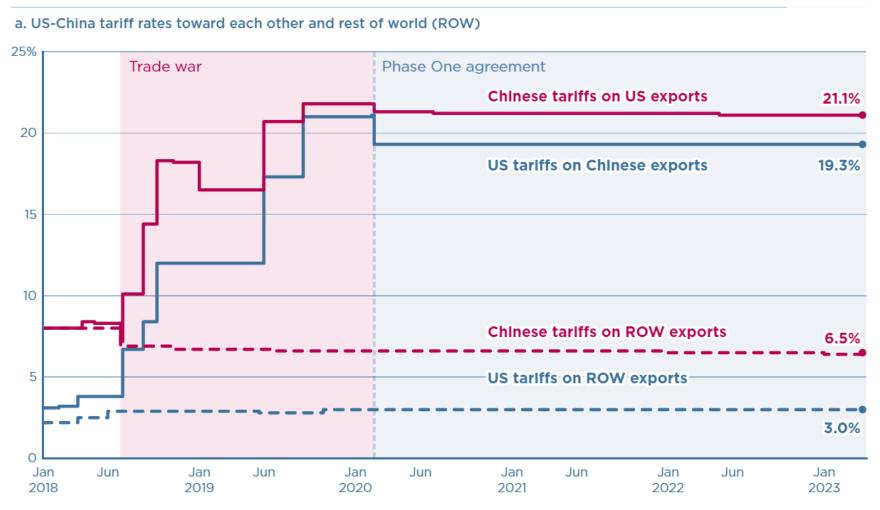


## **China's Strengthening Trade Ties with US Competitors**

in response to US-China trade war & decoupling

## PIE PETERSON INSTITUTE FOR INTERNATIONAL ECONOMICS

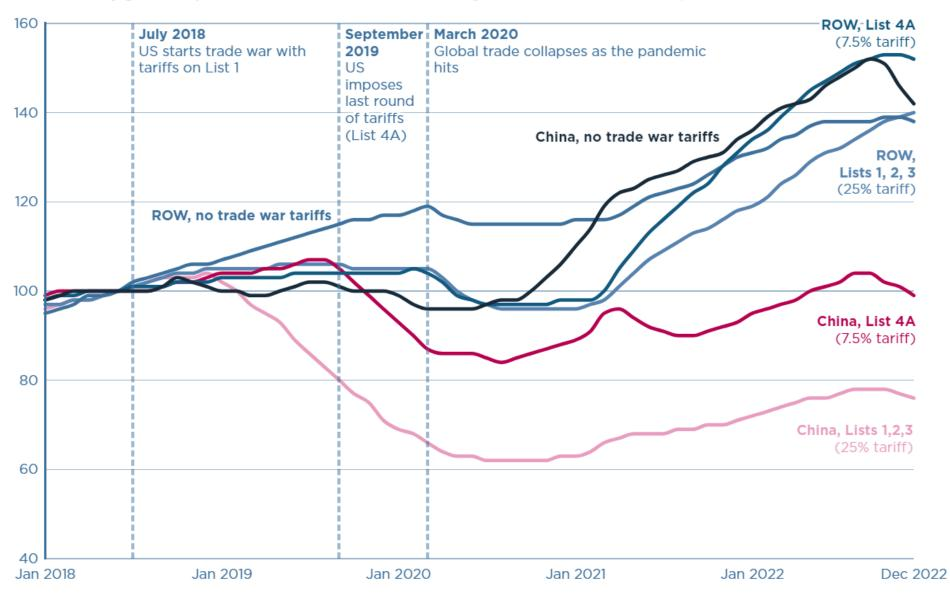
#### **US-China trade war tariffs: An up-to-date chart**



Chinese tariffs on other countries dropped while the US-China trade war is still ongoing

#### US imports from China are both decoupling and reaching new highs.

b. US monthly goods imports from China and rest of world by trade war tariff list (index, June 2018=100)



## **Chilean Cherries**

#### Chilean cherry exports to China hit new high

#### By Chu Daye

Published: Jan 19, 2023 12:46 AM















Fresh cherry exports from Chile to global markets in the 2022/23 season are expected to top 80 million boxes, or around 400,000 tons

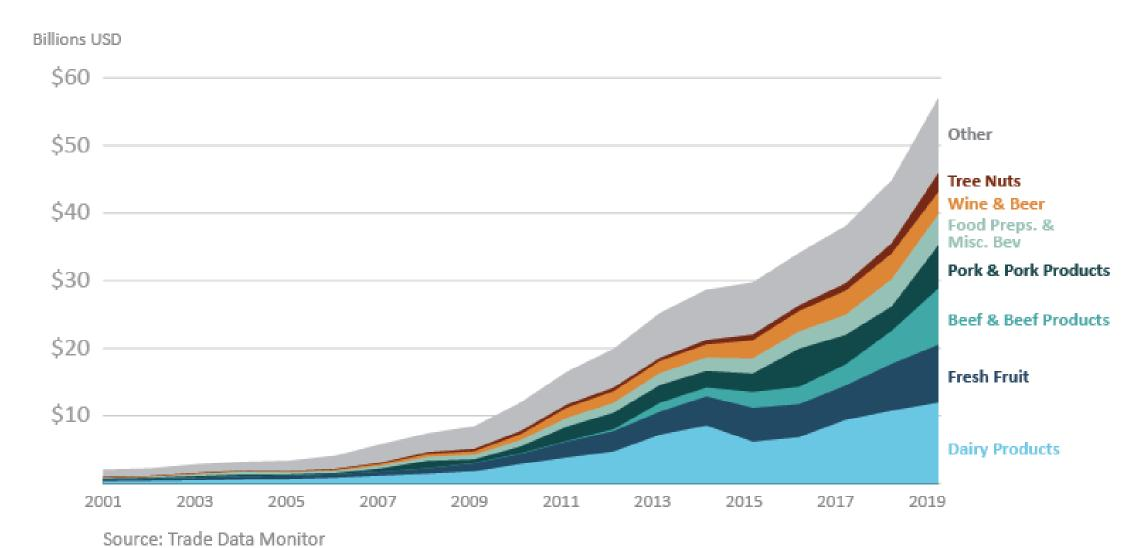
89% of Chilean cherry exports go to China

# **Conspicuous Consumption**

- Thorstein Veblen (1857-1929)
   introduced the term
   "conspicuous consumption"
   (referring to consumption
   undertaken to make a statement
   to others about one's class or
   accomplishments). This term,
   more than any other, is what
   Veblen is known for.
- Veblen grew up in a Norwegian immigrant farming community in Wisconsin.

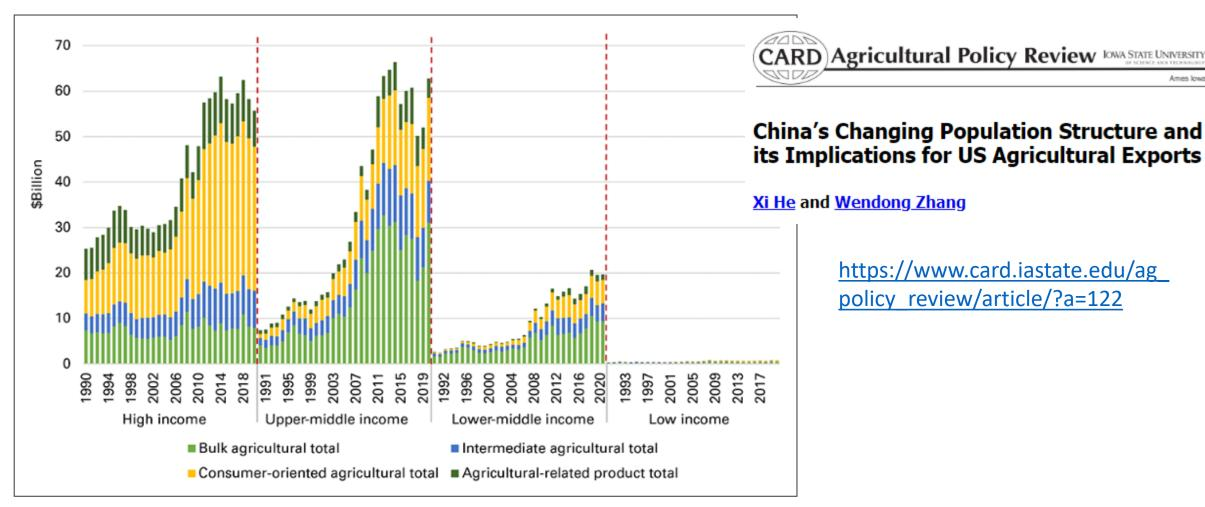


#### China's Global Consumer-Oriented Product Imports, 2001-2019



https://www.fas.usda.gov/data/china-evolving-demand-world-s-largest-agricultural-import-market

States. Figure 2 illustrates US exports of four agricultural categories—bulk (e.g., corn, soybeans, wheat), intermediate (e.g., soybean meal and soybean oil), consumer-oriented (e.g., pork and beef products), and agriculture-related products (e.g., seafood and forestry products)—to high-income, upper-middle-income, lowermiddle-income, and low-income countries from 1990 to 2020.



https://www.card.iastate.edu/ag policy review/article/?a=122

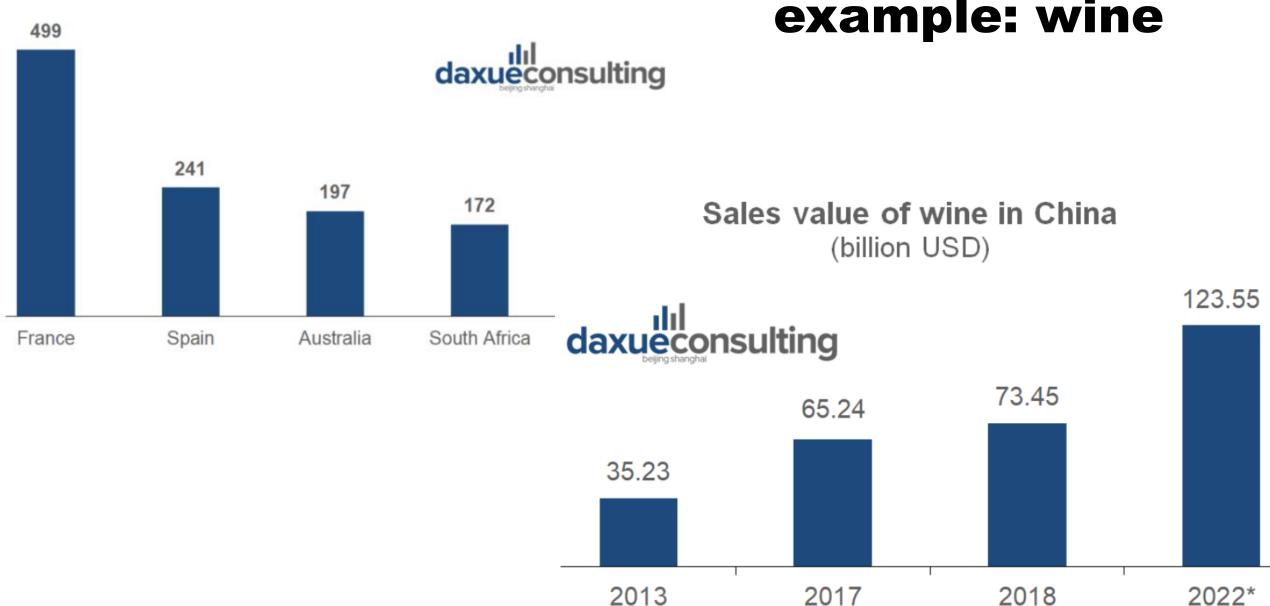
Figure 2. US exports of agricultural commodities to countries with different income levels.

Note: Based on data from USDA GATS (2021). We use World Bank's classification to classify countries into different income groups and use USDA's definition of agricultural products and classification of agricultural product categories.

#### Baidu searches for wine from certain countries

\*Number is for comparison and does not represent actual search volume

# Another example: wine



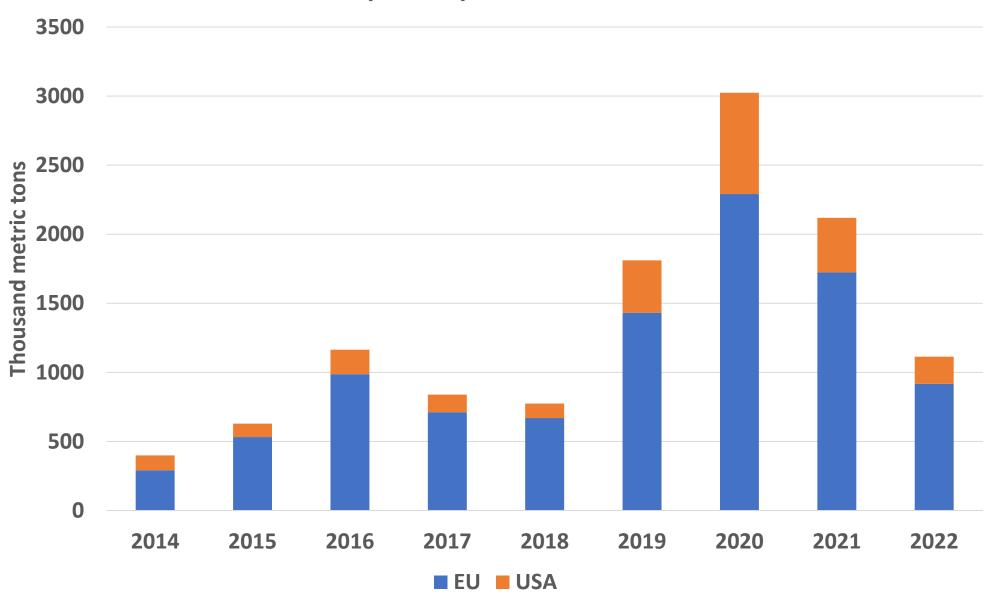
Yes, Chinese Population is Aging, but Income

Growth is More Important
Population pro Pop Population projection 2021 2043 China China India Age group Age group Male Female Male Male Female Female 90 - 100 90 - 100 80 - 90 80 - 90 70 - 80 70 - 80 60 - 7060 - 7050 - 60 50 - 60 40 - 50 40 - 50 30 - 40 30 - 40 20 - 30 20 - 3010 - 20 10 - 20 0 - 10 0 - 10 15 Total: Total: Total: Population (in millions) 1,397,852,872 1,348,012,910 1,599,824,662 Data source: US Census Bureau IDB Median age Visualization by @aronstrandberg

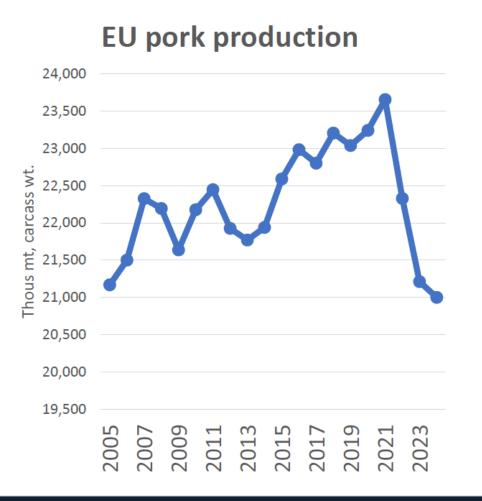
Median age

# **European Pork Exports**

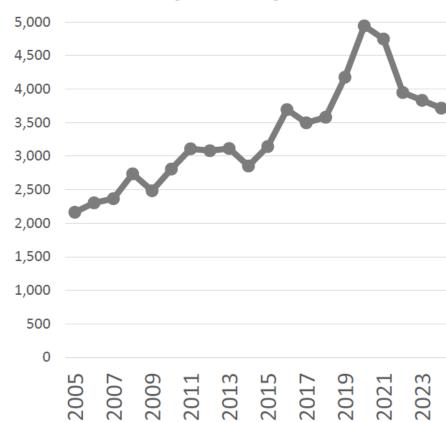
#### Chinese pork imports from US and EU



EU pork production in 2023 to decline by another 5% to the lowest levels since ~2006 Exports were down 17% and production down 5% in 2022, with further reductions this year



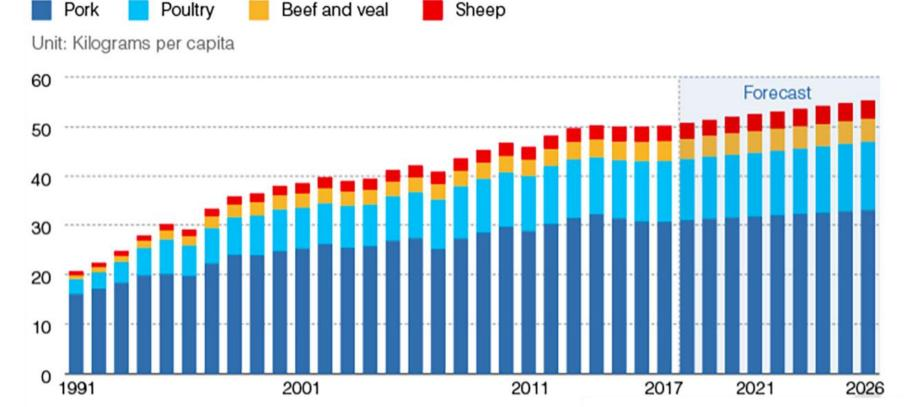




A smaller breeding herd as well as African Swine Fever (ASF) push EU pigmeat production further down in 2023, by 5%, despite lowering feed prices. Further decline in exports to China will contribute to a 3% reduction of EU exports in 2023. – EU Commission March 30, 2023



#### A Meatier Middle Kingdom



What remains unchanged after COVID-19: Chinese surging meat consumption & beyond

Source: Wing the Source: Wing the Source: Wing the Source win

Original Sources: Organization for Economic Co-operation and Development, Food and Agriculture Organization of the United Nations

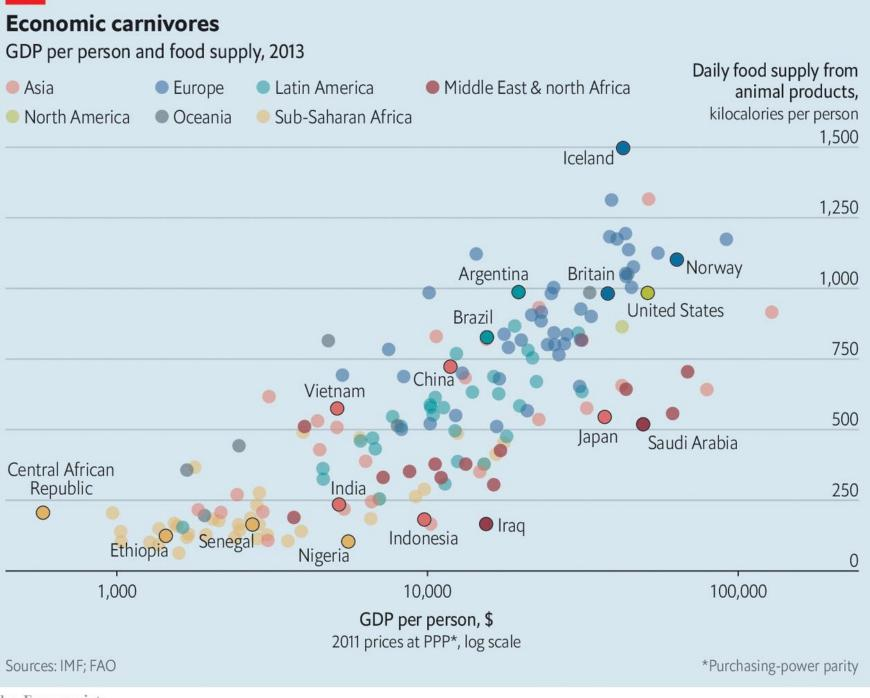
Calxing Management Man

Oct 12, 2018 08:20 PM

DAILY CHART

**Charts of the Day: China's Growing Meat Consumption** 

# Meat Economics



The Economist

# China High Speed Railway Map (Click to Enlarge)

### **High Speed Rail**

https://www.travelchinaguide.com/images/map/train/high-speed-railway.jpg

# **China is a Country of Rapid Change**


"四横四纵"国家冷链物流骨干通道网络布局示意图



# Agricultural transformation in my hometown

**Greenhouse – plastic film - Shandong Province** 







## Now the high-tunnel production system has been upgraded



# **Chinese Dairy Demand**

Home

About

Industries

Our services

Our clients




China's dairy market: How a population known for lactose intolerance became the world's largest dairy importer

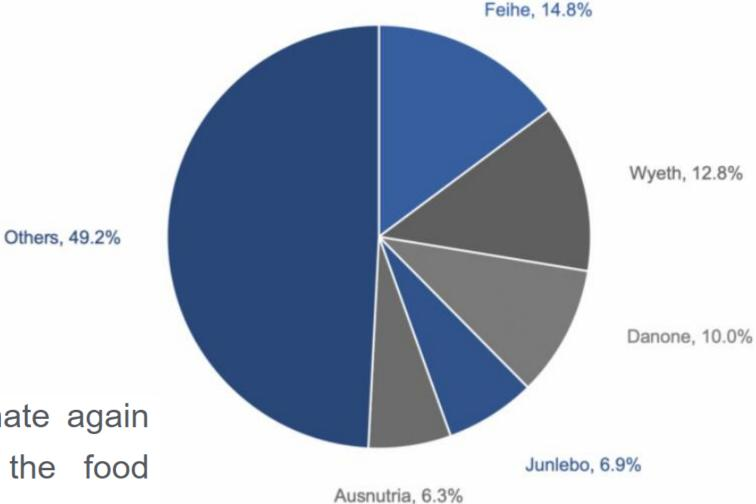
# The 2008 melamine scandal and government's efforts to pick up the pieces

In 2008, the Chinese milk market was implicated in probably the worst scandal that the food industry in China has ever seen. Traces of melamine – a toxic industrial compound generally used in plastics and fertilizers– were found in locally produced **infant milk powder**. Apparently, the substance was supposed **to boost the milk protein content**, but after four months of the discovery, around 300,000 babies fell sick and 6 babies died of kidney malfunctioning.

As a consequence, trust in local brands plummeted, leading to a **92%** drop in their exports. Since then, the government has actively worked to improve the safety of locally produced milk, as well as to help domestic brands win over consumers' trust once again.



#### The main players in China's baby formulas market in 2020



Domestic brands dominate again after recovering from the food safety scandal



#### Creativity is the key to win consumers' attention

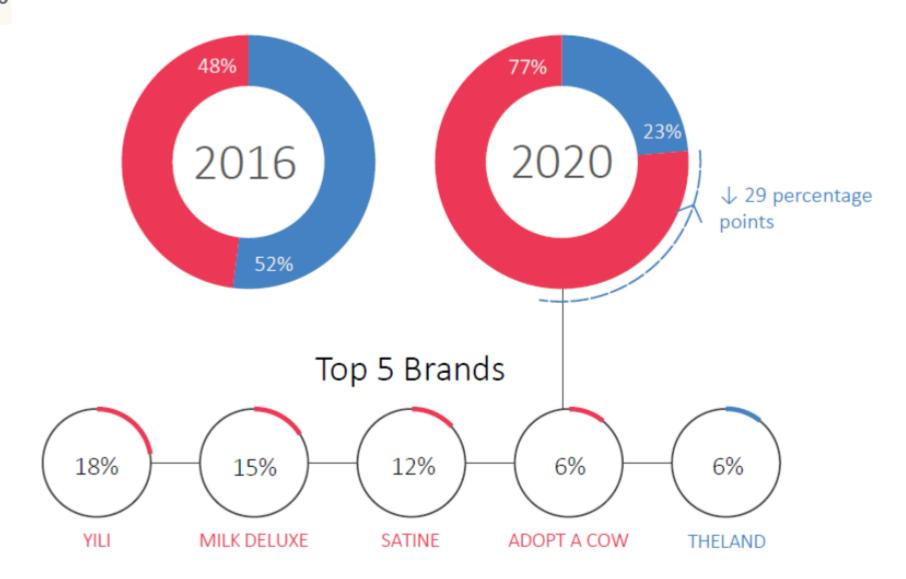


## Chinese consumers sour on foreign dairy brands

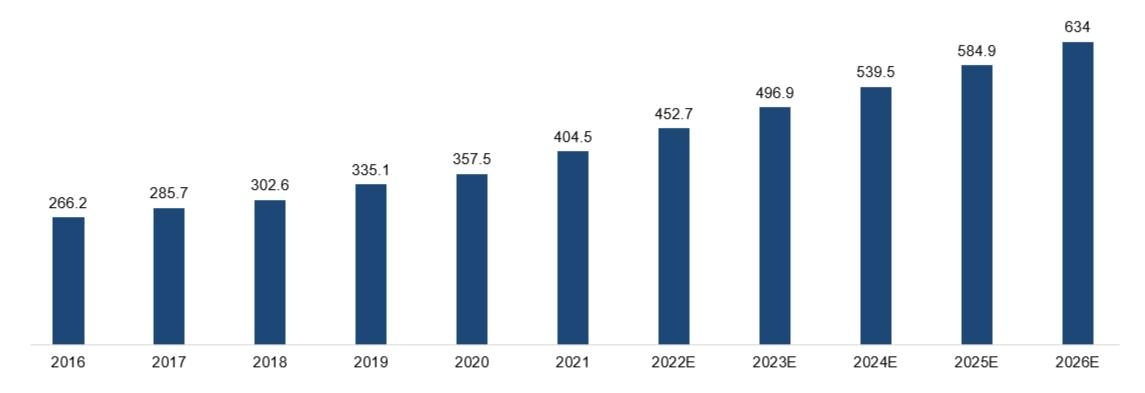
1 2 min read

News, 24/09/2020

Foreign vs Domestic Market Share 2016 & 2020



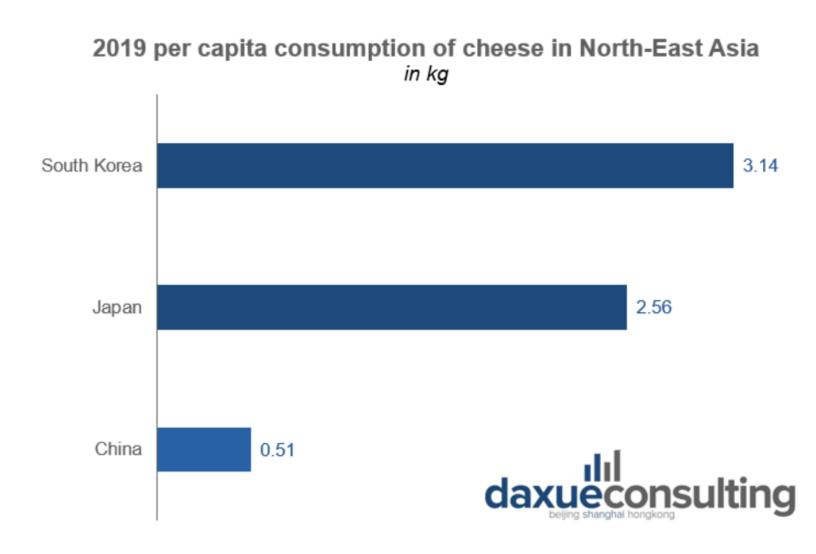
## 2016-2021 retail sales value of liquid milk in China and 2022-2026 estimates (in billion RMB)





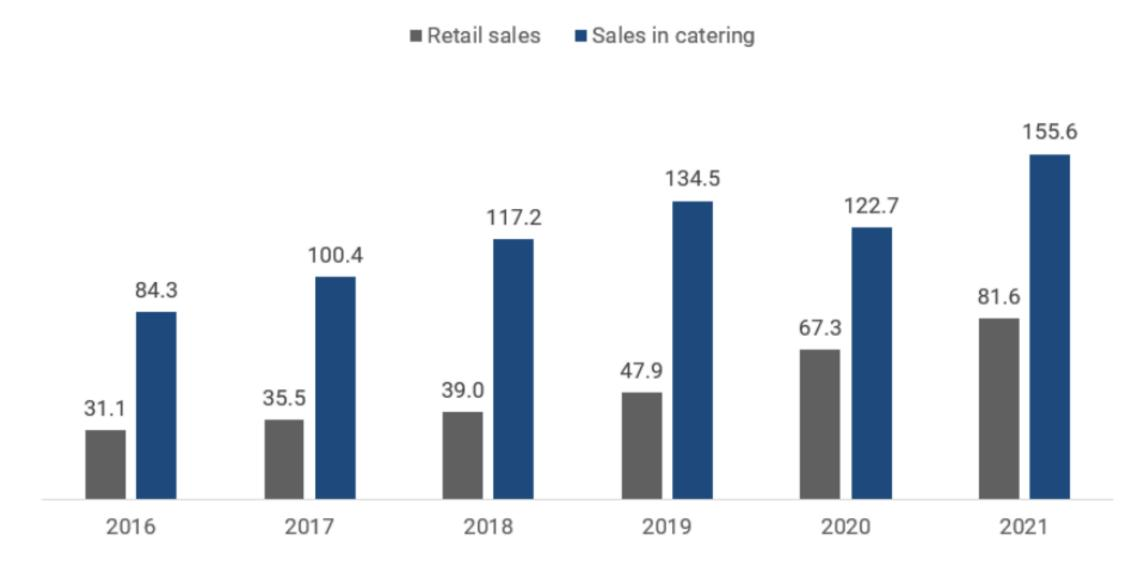


Source: Milkground, Milkground's star product: cheese lollipops



US: 19 kg per capita consumption of cheese in 2019

# Evolution of cheese retail sales & sales in catering from 2016 to 2021 (Thousand tonnes)

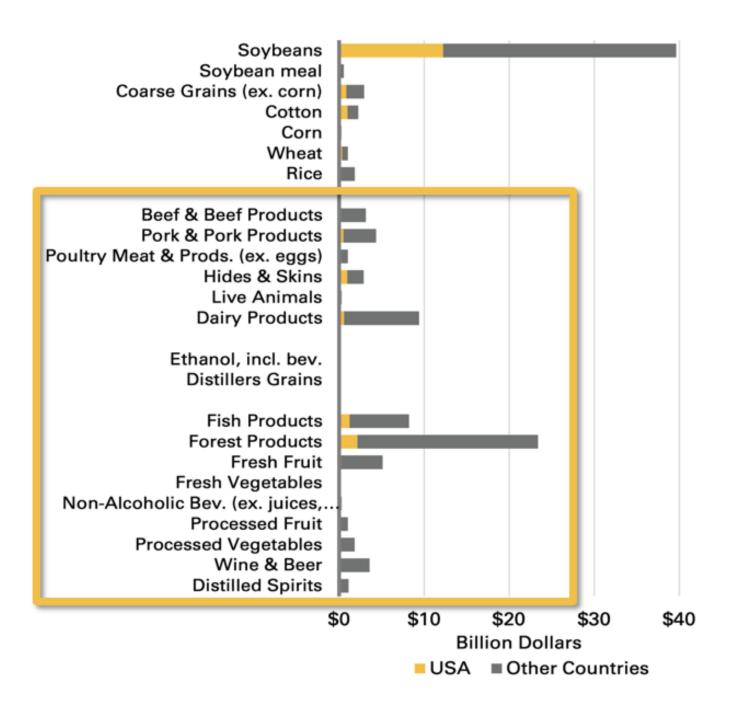


## **Four Stories**

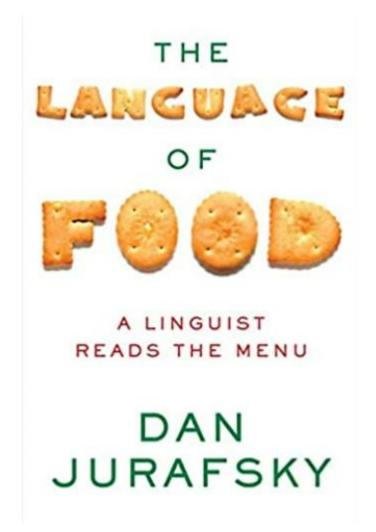
- Chinese soybean imports
- Chilean cherries
- European pork exports
- Chinese dairy demand

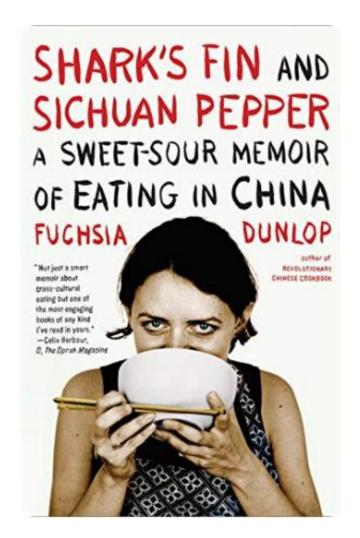
A possible & more balanced pathway for China's ag import surge?


Key Chinese agricultural imports by commodity and country in 2017



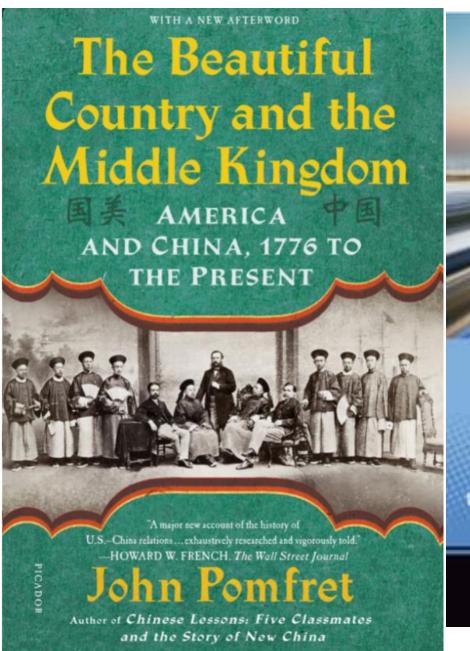
#### Learn more about Food and China

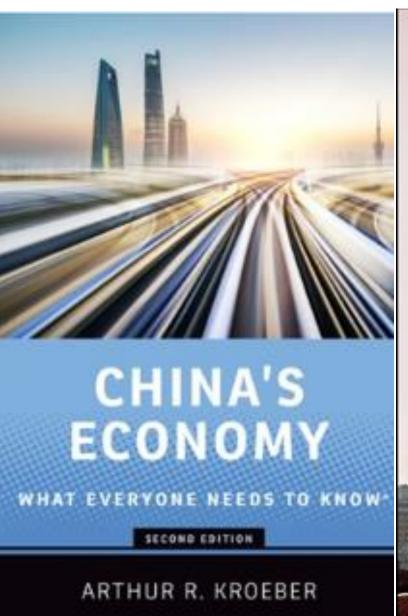






#### Learn more about contemporary Chinese economy





How the Urban-Rural Divide Threatens China's Rise INVISIBLE CHINA

# Thank You!

# Wendong Zhang wendongz@cornell.edu

https://wendongzhang.weebly.com/





# Commodity Agriculture is Comparative Advantage for U.S., not China

